



vSolution Cynap Pure SDM Network Integration

1.	Basics	3
2.	Glossary	3
2.1.	LAN / Ethernet settings	3
2.2.	WLAN settings – access point	4
2.3.	WLAN settings – infrastructure (Cynap Pure SDM acts as client)	5
2.4.	Date and time (General Settings)	6
2.5.	Host name (General Settings)	6
2.6.	LAN / WLAN port	6
2.7.	Proxy settings	8
2.8.	Security	9
3.	Network integration (examples)	10
3.1.	Stand-alone access point mode (without wired network integration)	10
3.2.	Cynap Pure SDM wireless network access point mode	11
3.3.	Cynap Pure SDM network infrastructure mode	13
4.	Firewall rules	15
5.	Differences in Open Mode / Protected Mode	19
6.	BYOD	20
7.	User interface	21
8.	Hardware and OS	22
9.	Administration	22
10.	Bandwidth Measurement Data	23
10.1.	PowerPoint Presentation	23
10.2.	Multimedia from Notebook to Cynap Pure SDM using vCast Software	23
11.	Client System Requirements	24
12.	Index	25



www.wolfvision.com

1. Basics

Before starting, check the existing infrastructure and define the required equipment and settings.

Various examples in this document show the different ways in which Cynap Pure SDM can be integrated into the network.

When connecting Cynap Pure SDM to LAN and WLAN at the same time, please use different IP ranges in order to prevent address conflicts.

The listed IP addresses are only examples.

Cynap Pure SDM can be treated as a standard network device and it is as secure as the supporting network. Cynap Pure SDM cannot be considered as a router, switch or firewall. Communication to other networks and access must to be controlled using your existing equipment (firewall, router, switch and so on).

By default, the built-in access point is enabled, SSID and password are the serial number of the unit (inclusive leading zero, e.g. 0106406).

2. Glossary

This glossary will assist you in setting up the network correctly. Please note that in order to connect Cynap Pure SDM to an existing company network, some information from the local administrator is required.

2.1. LAN / Ethernet settings

Priority Interface Access	The higher prioritized interface (value = 1) will be used for network services first. Ensure that the value is different from the WLAN interface priority.				
DHCP	Cynap Pure SDM will get all network settings automatically from the DHCP server in the existing network. Switch it to OFF to set the static addresses manually.				
IP address	Unique address in the network, i.e. 192.168.0.100. The IP address of Cynap Pure SDM can for example be set to 192.168.0.1.				
Subnet mask	Available IP addresses can be limited. A commonly used subnet mask would be 255.255.25.0				
Gateway	Defines the IP address of the server / connection to other networks (such as the internet). When Cynap Pure SDM is directly connected only to a PC, then enter the IP address of the PC.				
Name server 1 / 2	Input the IP address of the preferred Domain Name System (DNS). This Server translates domain names into corresponding IP addresses.				
Identity	Login credentials to connect Cynap Pure SDM in a protected network. (802.1x).				
Anonymous Identity	The identity to be used on an unencrypted session before Identity is being validated on an encrypted session.				
Authentication	Allows authentication according to IEEE 802.1X Enter valid login data to connect.				
Authentication Method	Supported are PEAP with MSCHAPv2 and TTLS-PAP				
Root Certificate	Only root certificates are supported, load the certificate by using the Web Interface through the WLAN interface. Allowed certificates: root certificate (CA) with common file extension .crt				

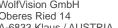


Tel. +43-5523-52250 Fax +43-5523-52249 E-Mail: wolfvision@wolfvision.com www.wolfvision.com

Base-64-coded X.509 encoded DER certificate
 Privacy Enhanced Mail with common file
extension .perm
Base-64-coded X.509 encoded DER certificate
certificate stored between 2 tags: "Begin Certificate"and"
End Certificate"

2.2. WLAN settings – access point

Mode OFF	Disable access point.
Mode Access Point	Enable access point.
Region	Select the region where Cynap will be operated (US-region or
	others).
Channel	Defines the channel used for wireless communication. For
	optimum performance, select a currently unused channel.
	In access point mode, Cynap Pure SDM offers non-overlapping
	channels only.
Enable Routing	Enable Routing allows HTTP/HTTPS traffic of your third-party
	device through the LAN interface of Cynap Pure. Gateway and
	first Nameserver of the LAN interface will be used.
	Warning:
	Enabling Internet Routing could be a security risk!
	Protect your data from unauthorized access.
IP address	Defines the IP address of the access point. Cynap Pure SDM
	acts as a DHCP server and provides the necessary network
	settings to the connected devices.
Subnet mask Available IP addresses can be limited. A commonly	
	subnet mask would be 255.255.255.0
Maximum Number of	For security reason, the number of supported clients can be
Clients	reduced (max. supported 8).



www.wolfvision.com

2.3. WLAN settings – infrastructure (Cynap Pure SDM acts as client)

Use the access point list to check the currently available access point and its signal strength.

Mode Infrastructure	Enable Infrastructure, Cynap Pure SDM can be connected as client to an existing access point.			
Band	By default, Cynap Pure SDM uses the 2.4GHz and 5 GHz frequency band. The used frequency band can be limited to either 2.4GHz or 5 GHz. This setting is available in SSID mode only.			
Priority Interface Access	The higher prioritized interface (value = 1) will be used for network services first. Ensure that the value is different from the LAN interface priority.			
BSSID On / Off	Use the button to toggle between SSID and BSSID mode. With BSSID (Basic Service Set Identification), the used access point will be fixed and Cynap Pure SDM will connect to the defined access point only. Access point hopping, which is available in SSID mode (Service Set Identification), will be prevented.			
SSID	Defines the network name in plain text for easy identification of the WLAN network. Check existing WLAN infrastructure to get SSID. Following characters are supported: - AaBbCcDdEeFfGgHhliJjKkLlMmNnOoPpQqRrSsTtUuV vWwXxYyZz - ÄäÖöÜü - 0123456789 :\$& ()			
BSSID	Defines the network name in plain text for easy identification of the WLAN network. Check existing WLAN infrastructure to get SSID. This setting is available in SSID mode only.			
Subnet mask	Available IP addresses can be limited. A commonly used subnet mask would be 255.255.255.0			
Gateway IP	Defines the IP address of the server / connection to other networks (such as the internet). When Cynap Pure SDM is directly connected only to a PC, then enter the IP address of the PC.			
Name server 1 / 2	Input the IP address of the preferred Domain Name System (DNS). This Server translates domain names into corresponding IP addresses.			
Encryption	Defines encryption for safe network traffic. All connected units must use the same algorithm (None, WEP, WPA2, WPA2 Enterprise).			
Identity	Login credentials to connect Cynap Pure SDM in a WPA Enterprise protected network.			
Anonymous Identity	The identity to be used on an unencrypted session before Identity is being validated on an encrypted session.			
Authentication Method	Supported are PEAP with MSCHAPv2 and TTLS-PAP			
Root Certificate	Only root certificates are supported, load the certificate by using the Web Interface through the LAN interface. Allowed certificates: root certificate (CA) with common file extension .crt			
	Base-64-coded X.509 encoded DER certificate			





www.wolfvision.com

	Privacy Enhanced Mail with common file extension .perm Base-64-coded X.509 encoded DER certificate certificate stored between 2 tags: "Begin Certificate"and"End Certificate"
Signal Level Limit (dBm)	Defines when Cynap Pure SDM start to search for another access point with the same SSID in your infrastructure (WLAN roaming). Monitoring the current signal level to prevent too low values. Lookups could interrupt the network connection shortly and every lookup will be counted (Reconnect Counter (Low Signal Level).
Signal Level	Shows the current strength of the WLAN signal in dBm.
Reconnect Counter (Connection Loss)	Counts every connection loss, e.g. when the selected access point would be powered down.
Reconnect Counter (Low	Counts every lookup then the measured signal falls below the
Signal Level)	user defined signal level limit.

2.4. Date and time (General Settings)

Time source	Cynap Pure SDM has a built-in battery-buffered RTC clock
	(Real Time Clock). Settings will only be lost if the battery is
	empty. To eliminate the risk of incorrect time stamps, Cynap
	Pure SDM can be synchronized to an external time server.
	Select external and input a valid IP address or URL of a NTP
	time server.

2.5. Host name (General Settings)

Host name	The Host name can be changed in the settings under general settings. The host name can be useful for network administrators to see the device name in plain text in the list of
	clients. Please note, this host name is not automatically listed in the DNS list, and therefore cannot be used in a browser without DNS registration.

2.6. LAN / WLAN port

The LAN port enables integration of Cynap Pure SDM into an internal network. Administrators of a large number of Cynap Pure SDM systems can use the LAN port to control, support and update all of their units from their local desktop PC.

The list of applications for the Cynap Pure SDM LAN port is constantly increasing. It can be used for controlling, capturing still images, viewing live video streams, firmware updates, adjustments, menu settings and for maintenance purposes. Some features are only supported when using vSolution Link software.

The following protocols are supported: TCP/IP, IGMP, RTP, RTSP, UDP and ARP. Supported (tested) internet browsers are: Microsoft Edge, Firefox, Chrome, and Safari. By default, DHCP is activated to receive all network settings automatically from the server.



Tel. +43-5523-52250 Fax +43-5523-52249 E-Mail: wolfvision@wolfvision.com

www.wolfvision.com

Hint - WLAN:

To ensure optimal performance of supplied remote control (optional), prevent channel 13 in the band of 2.4 GHz. Switch Cynap Pure SDM to standby closes all connections.



www.wolfvision.com

2.7. Proxy settings

To increase security level, use a proxy server to control HTTP and HTTPS traffic from Cynap Pure SDM. Built-in access point and other local services are not controlled. To take effect the new settings, Cynap Pure SDM will reboot automatically.

Proxy enable	Enable / disable proxy service When enable, all HTTP and HTTPS traffic will be routed to your proxy server.
URL	URL of the proxy server in your network, like 104.236.10.17 (or DNS name up to 256 characters, no space between the characters). DNS server not required, when using IP addresses.
Host Port	Port, set the used network port to connect to your proxy server.
Authentication	Disable / enable Authentication When enabled, valid user name and password has to be entered.
Username	Username, given by your server.
Password	Password, given by your server.

Tel. +43-5523-52250 Fax +43-5523-52249 E-Mail: wolfvision@wolfvision.com

www.wolfvision.com

2.8. Security

Admin password

Defines the necessary password for administrator access. This login data is needed to change the Ethernet Mode, and an existing administrator password.

Using the login data, an administrator can connect to Cynap Pure SDM at any time. The default password is "Password". Remember to make a note of any changed passwords!

Login Security

Accessing Cynap Pure SDM can be protected by authentication (admin, moderator or PIN). To prevent unauthorized access of the settings, the admin password needs to be entered once per session.

Network Security

Accessing Cynap Pure SDM can be limited to secure connections only (https). Please note, the accessing application needs to support SSL / TLS (e.g. the most modern browsers are supporting HTML5 and SSL /TLS).

Wolfvision support access can be prohibited by disabling SSH.

LAN Security

When using wired network, use authentication (according 802.1x) to maximize security. When using certificates, load it busy using the Web Interface.

WLAN (WiFi) Security

When using wireless network, use encryption to maximize security. Cynap Pure SDM complies with following standards:

- WEP
- WPA2
- WPA2 Enterprise (according 802.1x)

Hint

WEP allows password with a length of 13 characters.

WPA2 allows password with a length of 8 ~ 63 characters.

Use special characters carefully, not every third party device can handle it.

When using WPA2 Enterprise, load the certificate by using the Web Interface.








The following examples are showing different ways to integrate Cynap Pure SDM into your network infrastructure, one network and one wireless network.

BYOD (bring your own device) allows sharing the screen content of different devices with various operating systems to Cynap Pure SDM to share to a big display device.

3.1. Stand-alone access point mode (without wired network integration)

Cynap Pure SDM is operated in stand-alone access point mode.

Cynap Pure SDM is acting as DHCP server to provide the addresses to your WLAN devices. Cynap generates an independent WLAN, and WLAN enabled devices (BYOD) can connect to Cynap Pure SDM.



Advantages:

- No complex network infrastructure necessary
- Cynap Pure SDM generates its own stand-alone access point
- No connection to internal IT infrastructure
- Security issues no other unit from the internal IT infrastructure can access Cynap Pure SDM

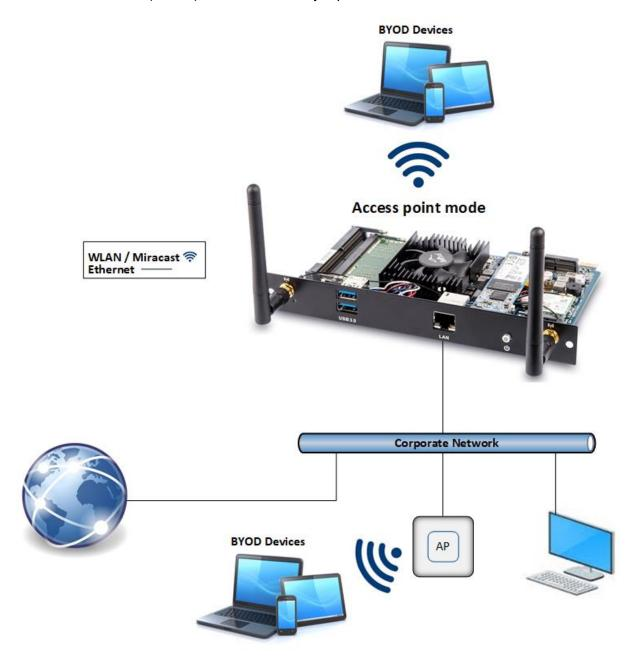
Disadvantages:

- No devices have internet access





Cynap Pure SDM integrated via a cable connection into an existing network, and operates in wireless network access point mode additionally. LAN settings for Cynap Pure SDM can be obtained from an existing DHCP server. Cynap Pure SDM generates an independent WLAN, and WLAN enabled (BYOD) can connect to Cynap Pure SDM.



Advantages:

- All devices can communicate with each other
- Cynap Pure SDM has access to the internet.
- Cynap Pure SDM can access the internet to check for firmware updates without using additional devices
- Security issues BYOD devices over the access point have no access to the existing network and internet.



Tel. +43-5523-52250 Fax +43-5523-52249 E-Mail: wolfvision@wolfvision.com

www.wolfvision.com

Disadvantages:

- Performance issues (all traffic is on the same network)

Hint:

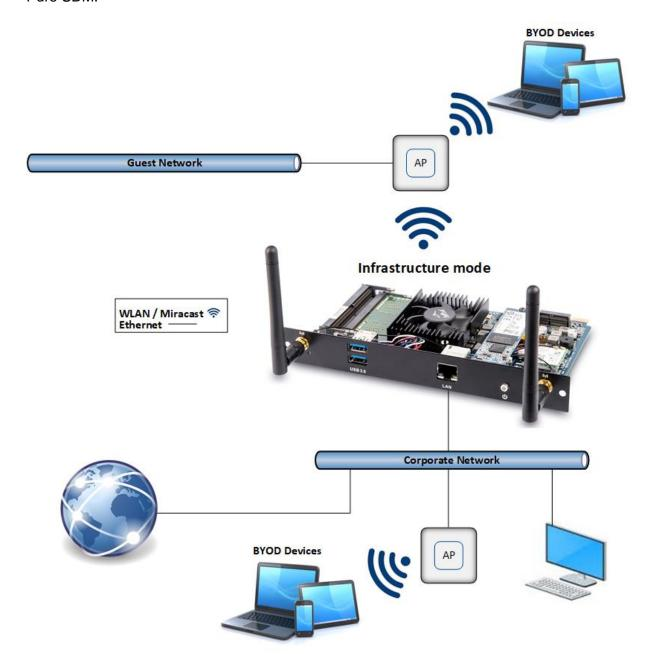
If the units are in different subnets, Cynap Pure SDM might not be able to be discovered automatically by vSolution applications.



www.wolfvision.com



Cynap Pure SDM is integrated to an existing wired network (e.g. Corporate network) wired, and additionally connected to a wireless network (e.g. Guest network as separate VLAN). LAN and WLAN settings for Cynap Pure SDM can be obtained from an existing DHCP server. All devices of the Corporate and also the Guest network can be connected to Cynap Pure SDM.



Advantages:

- All devices can communicate with each other
- Cynap Pure SDM has access to the internet.
- Cynap Pure SDM can be moved within the range of the access point
- Cynap Pure SDM can access the internet to check for firmware updates without using additional devices



Tel. +43-5523-52250 Fax +43-5523-52249 E-Mail: wolfvision@wolfvision.com

www.wolfvision.com

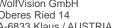
Disadvantage:

- Performance issues (all traffic is on the same network)

Hint:

If the units are in different subnets, Cynap Pure SDM might not be able to be discovered automatically by vSolution applications.

Cynap Pure SDM can also be installed in a VLAN.



www.wolfvision.com

4. Firewall rules

Cynap Pure SDM has firewall rules that must be adhered to in order to allow successful network communications, and the corresponding services to be used. To use services with user defined addresses and ports, be sure these are not blocked by your firewall.

Function / Application	Port	Туре	Inbound / Outbound	Description
Airplay				
Multicast DNS (mDNS)	5353	UDP	Inbound / Outbound	Multicast DNS (mDNS 224.0.0.251) Bonjour
Audio	4100	TCP / UDP	Inbound	Audio for Airplay
Airplay	7000	TCP	Inbound	Primary Airplay communication
Video	7100	TCP	Inbound	Airplay video communication
Audio	47000	TCP	Inbound	Airplay audio communication
Airplay Bluetooth for Device Discovery	47000	101	mbound	Airplay addic communication
Audio	4100	TCP / UDP	Inbound	Audio for Airplay
Airplay	7000	TCP	Inbound	Primary Airplay communication
Video	7100	TCP	Inbound	Airplay video communication
Audio	47000	TCP	Inbound	Airplay audio communication
Chromecast	47000	101	IIIbouriu	Alipiay audio communication
Multicast DNS (mDNS)	5353	UDP	Inbound / Outbound	Multicast DNS (mDNS 224.0.0.251)
Discovery	1900	UDP	Inbound	Chromecast discovery
Audio	4100 – 4164	TCP/UDP	Inbound	Audio for Chromecast
Chromecast	8008	TCP	Inbound	Primary Chromecast communication
Chromecast	8009	TCP	Inbound	Communication Chromecast
Video data stream	32768 – 61000	UDP	Inbound /Outbound	Chromecast (video data stream)
Miracast MS-MICE				
Multicast DNS (mDNS)	5353	UDP	Inbound	Multicast DNS (mDNS 224.0.0.251)
DHCP	67 / 68	UDP	Inbound	DHCP communication between device and receiver
RTP Stream	19000 – 19007 19010 – 19017	UDP	Inbound	RTP media traffic port for delivering audio and video
RTSP Control	7236	TCP	Outbound	RTSP control port is used to establish and manage session
MS-MICE Control	7250	TCP	Inbound	Control port on which Cynap family system listen for Miracast packets when over existing network mode is enabled
Touchback	50000	ТСР	Outbound	This port is for touchback to send mouse events back between Cynap to the Windows computer. If this port is blocked, bi-directional inputs is not possible.
Hardware cursor extension	19020 – 19027 19030 – 19037	UDP	Inbound	Hardware cursor to reduce latency when using touchback.
Wake On LAN	7/9	UDP	Inbound / Outbound	Usually port 7 is used for sending the magic packet



Tel. +43-5523-52250 Fax +43-5523-52249 E-Mail: wolfvision@wolfvision.com

www.wolfvision.com

Nttp. Cynap control 80 TCP Inbound Access for Wolfvision support					www.wolfvision.com
Cloud Service, Cynap control and for secure connect to Cynap web for secure connect to Cynap web for secure connect to Cynap web interface. If this port is blocked, no connection can be made. NTP 123 UDP Outbound For optional clock synchronization by a time server (Network Time Protocol, NTP) PJLink 4352 TCP Outbound This is the default port for PJLink and cab be changed in the settings (Peripheral Control) VSolution Cast Discovery Multicast Discovery Multicast Discovery Multicast Discovery Multicast Discovery Multicast This port is used for device discovery all available Cynap and Visualizer in the network by vSolution applications (uses Multicast IP address 239,255.255.250). If this port is blocked, VSolution applications may not be able to find devices automatically. This port is used for device discovery This port is used for control purposes 50915 TCP Inbound This port is used for control purposes e.g. room control system, and others). If this port is blocked, no control is possible TLS Control 50917 TCP Inbound This port is for secure communications (e.g., vSolution App) to Cynap and / or Visualizer. If this port is blocked, secure communication to Cynap and / or Visualizer, inclusive firmware updates are blocked. Video streams 50921 TCP Inbound This port is for touchback between Wolfvision App to Cynap and Visualizer. If this port is blocked, no stream possible. Touchback Touchback Touchback Touchback Touchback This port is for touchback between Cynap and Wolfvision App vSolution Cast to send mouse events back to the Windows computer. If this port is blocked, bi-					This port used to connect to Cynap web interface (httpd). If this port is blocked, no connection can be
PJLink 4352 TCP Outbound This is the default port for PJLink and cab be changed in the settings (Peripheral Control) VSolution Cast Discovery Multicast Device Discovery Device Discovery Device Discovery Device Discovery Solution applications This port is used for device discovery TCP Inbound Discovery This port is used for control purposes e.g. room control system, and others). If this port is blocked, no control is possible TLS Control Device Discovery TCP Inbound This port is for secure communication between WolfVision applications (e.g. vSolution App) to Cynap and / or Visualizer, inclusive firmware updates are blocked. Video streams Topus Device Discovery TCP Inbound Topus Device Discovery Topus Device Dis	Cloud Service,	443	TCP/UDP	Inbound	and for secure connect to Cynap web for secure connect to Cynap web interface. If this port is blocked, no connection can be
vSolution Cast Discovery Multicast Discovery Discovery Device Discovery Device Discovery Discove	NTP	123	UDP	Outbound	by a time server (Network Time
Discovery Multicast 50000 UDP Inbound This port is used for device discovery all available Cynap and Visualizer in the network by vSolution applications (uses Multicast IP address 239.255.255.250). If this port is blocked, vSolution applications may not be able to find devices automatically. Device Discovery 50913 UDP Inbound This port is used for device discovery automatically. For control purposes 50915 TCP Inbound This port is used for control purposes e.g. room control system, and others). If this port is blocked, no control is possible TLS Control 50917 TCP Inbound This port is for secure communication between WolfVision applications (e.g., vSolution App) to Cynap and / or Visualizer, If this port is blocked, secure communication to Cynap and / or Visualizer, inclusive firmware updates are blocked. Video streams 50921 TCP Inbound Video streams between Wolfvision App to Cynap and Visualizer. If this port is blocked, no stream are possible. Touchback 50922 TCP Outbound This port is for touchback between Cynap and Wolfvision App vSolution Cast to send mouse events back to the Windows computer. If this port is blocked, bi-		4352	TCP	Outbound	and cab be changed in the settings
Device Discovery 50913 UDP Inbound This port is used for device discovery This port is used for control purposes 50915 TCP Inbound This port is used for control purposes e.g. room control system, and others). If this port is blocked, no control is possible TLS Control 50917 TCP Inbound This port is used for control purposes e.g. room control system, and others). If this port is blocked, no control is possible This port is for secure communication between WolfVision applications (e.g. vSolution App) to Cynap and / or Visualizer. If this port is blocked, secure communication to Cynap and / or Visualizer, inclusive firmware updates are blocked. Video streams 50921 TCP Inbound Video streams between Wolfvision App to Cynap and Visualizer. If this port is blocked, no stream are possible. Touchback 50922 TCP Outbound This port is used for control purposes e.g. room control system, and others). If this port is blocked, bi- to visualizer. If this port is blocked, bi- Touchback To		50000	UDP	Inbound	discovery all available Cynap and Visualizer in the network by vSolution applications (uses Multicast IP address 239.255.255.250). If this port is blocked, vSolution applications may not be able to find devices
For control purposes 50915 TCP Inbound This port is used for control purposes e.g. room control system, and others). If this port is blocked, no control is possible TLS Control 50917 TCP Inbound This port is for secure communication between WolfVision applications (e.g. vSolution App) to Cynap and / or Visualizer. If this port is blocked, secure communication to Cynap and / or Visualizer, inclusive firmware updates are blocked. Video streams 50921 TCP Inbound Video streams between Wolfvision App to Cynap and Visualizer. If this port is blocked, no stream are possible. Touchback 50922 TCP Outbound This port is for touchback between Cynap and Wolfvision App vSolution Cast to send mouse events back to the Windows computer. If this port is blocked, bi-	Device Discovery	50913	UDP	Inbound	This port is used for device
TLS Control 50917 TCP Inbound This port is for secure communication between WolfVision applications (e.g. vSolution App) to Cynap and / or Visualizer. If this port is blocked, secure communication to Cynap and / or Visualizer, inclusive firmware updates are blocked. Video streams 50921 TCP Inbound Video streams between Wolfvision App to Cynap and Visualizer. If this port is blocked, no stream are possible. Touchback 50922 TCP Outbound This port is for touchback between Cynap and Wolfvision App vSolution Cast to send mouse events back to the Windows computer. If this port is blocked, bi-	For control purposes	50915	TCP	Inbound	purposes e.g. room control system, and others). If this port is blocked,
App to Cynap and Visualizer. If this port is blocked, no stream are possible. Touchback 50922 TCP Outbound This port is for touchback between Cynap and Wolfvision App vSolution Cast to send mouse events back to the Windows computer. If this port is blocked, bi-	TLS Control	50917	TCP	Inbound	This port is for secure communication between WolfVision applications (e.g. vSolution App) to Cynap and / or Visualizer. If this port is blocked, secure communication to Cynap and / or Visualizer, inclusive
Cynap and Wolfvision App vSolution Cast to send mouse events back to the Windows computer. If this port is blocked, bi-	Video streams	50921	TCP	Inbound	App to Cynap and Visualizer. If this port is blocked, no stream are
	Touchback	50922	TCP	Outbound	This port is for touchback between Cynap and Wolfvision App vSolution Cast to send mouse events back to the Windows computer. If this port is blocked, bi-
vSolution App iOS / Android / Windows					
Discovery Multicast 50000 UDP Inbound This port is used for device discovery all available Cynap and	Discovery Multicast	50000	UDP	Inbound	This port is used for device discovery all available Cynap and

Tel. +43-5523-52250 Fax +43-5523-52249 E-Mail: wolfvision@wolfvision.com

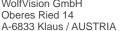
www.wolfvision.com

				www.wolfvision.com
				Visualizer in the network by vSolution applications (uses Multicast IP address 239.255.255.250). If this port is blocked, vSolution applications may not be able to find devices automatically.
http, Cynap control	80	TCP	Inbound	This port is used to connect to the Cynap web interface (httpd). If this port is blocked, no connection can be made.
https, SSL, e.g. Cloud Service, Cynap control	443	TCP	Inbound	This port is used to cloud services and for secure connect to the Cynap web for secure connect to the Cynap web interface. If this port is blocked, no connection can be made.
Device Discovery	50913	UDP	Inbound	This port is used for device discovery.
For control purposes	50915	UDP	Inbound	This port is used for device discovery.
TLS Control	50917	TCP	Inbound	This port is for secure communication between WolfVision applications (e.g. vSolution App) to Cynap and / or Visualizer. If this port is blocked, secure communication to Cynap and / or Visualizer, inclusive firmware updates are blocked
TLS Control	50917	TCP	Inbound	This port is for secure communication between Wolfvision application (e.g. vSoltuion Link) t Cynap and / or Visualizer. If this port is blocked, secure communication to Cynap and / or Visualizer, inclusive firmware updates are blocked.
WebSocket	7681	TCP	Inbound	User interface communication with Cynap (via browser)
WebSocket	7682	TCP	Inbound	User interface communication with Cynap (via fully integrated Visualizer)
vSolution Link Pro				
Wake On LAN	7/9	UDP	Inbound / Outbound	Wake On LAN – Usually port 7 is used for sending the magic packet
DNS	53	TCP / UDP	Inbound / Outbound	DNS – This port will be used for Domain Name System. If this port is blocked, DNS service are not available
http, Cynap control	80	TCP	Inbound	This is the default port to connect to the web interface (httpd) of vSolution Link Pro. Of this port is blocked, connection cannot be established
https, SSL, e.g. Cloud Service, Cynap control	443	TCP	Inbound	This is the default port to connect to web interface (https) of vSolution Link Pro. If this port is blocked, connection cannot be established.
SMTP	587	SMTP	Outbound	Mail Server – Port for



Tel. +43-5523-52250 Fax +43-5523-52249 E-Mail: wolfvision@wolfvision.com www.wolfvision.com

				communication with SMTP server.
Discovery Multicast	50000	UDP	Inbound	This port is used for device discovery all available Cynap and Visualizer in the network by vSolution applications (uses Multicast IP address 239.255.255.250). If this port is blocked, device discovery is not possible
Device Discovery	50913	UDP	Inbound	This port is used for device discovery. If this port is blocked, device discovery is not possible.
For control purposes	50915	TCP	Inbound	This port is used for control purposes. If this port is blocked, no control is possible



www.wolfvision.com

5. Differences in Open Mode / Protected Mode

When using Cynap Pure SDM, it is possible to choose between either Open or Protected Mode in Cynap settings.

Modes:

Open Mode

The open is intended for quick and easy connections and BYOD without the need of high security and big effort for administration.

When Open Mode is active, all available devices can connect to Cynap Pure SDM. Additionally, a user password cab be set.

In the Open Mode, Airplay, Miracast and / or vSolution Cast PIN can be used to prevent disturbance of external devices. The PIN will be shown on the connected display only (HDMI).

Protected Mode

This mode allows desired mirroring sessions only, to prevent misuse and disturbances. The moderator has to enable a coming session in front by using the room management system. (The room management system needs be correctly implemented)

Mirror Settings

To change the security behaviour to grant or deny connection requests.

To select which kind of mirroring systems could be connected. Disabled systems couldn't share their content.

Possible settings are:

- Mode:
 - Open Mode, everybody can connect.
 - Protected Mode, every connection or mirroring has to be enabled by using the room management system.
- Miracast for Android devices
- AirPlay for iOS devices
- Chromecast for Google Chrome
- vSolution Cast

Tel. +43-5523-52250 Fax +43-5523-52249 E-Mail: wolfvision@wolfvision.com

www.wolfvision.com

6. BYOD

Cynap Pure SDM is designed to make it as easy as possible for users to connect to it. Cynap Pure SDM supports integrated mirroring protocols in its operating system. Users can connect to Cynap Pure SDM without needing any additional software. The mobile platforms are AirPlay for iOS devices and Miracast for Android and Windows devices. Regarding laptop and computer operating systems, AirPlay is also supported for Mac OS X. Windows Intel Wireless Display is also supported, and this integrates natively with Windows 8.1.

AirPlay Support for iOS 5.0 (released 2011) and above, or OS X 10.8 Mountain

Lion (released 2012) and above. AirPlay is transmitted via Ethernet /

WLAN. It can be used for displaying up to four sources.

Miracast is based on a Wi-Fi direct connection. This means that

Miracast can only be used in close proximity to Cynap Pure SDM. Any

used cabinet will reduce the possible transmission radius.

High WLAN traffic in your environment may reduce the possible radius, increase the delay of picture transfer or results in reduced image quality (MICE support could help to increase the radius, the discovery beacon will be always sent by the dedicated built-in WLAN module.

For more information, please refer to the manual.

vSolution App The vSolution App allows controlling your Cynap Pure SDM. Using our

vSolution App for Android, iOS, macOS, or Windows, with a Cynap system, enables students or work colleagues to receive shared content and to control the unit. On Android, iOS and macOS, you can register your Cynap Pure SDM manually when discovering services are

blocked in your network (Bonjour, mDNS).

vSolution Cast (Windows)

In applications where a Wi-Fi direct connection is not possible due to

the installation, multiple Windows devices can be connected at the

same time using the alternative vSolution Cast.

Chromecast

Screen Mirroring Support for Chromecast capable devices. Chromecast is transmitted

via Ethernet / WLAN. It can be used for displaying up to four sources.

AirPlay, Chromecast, Miracast and vSolution Cast are based on device discovery technologies for maximum ease of use. Therefore it is necessary that the appropriate services (See Firewall rules) are available. Alternatively, when using vSolution Cast, a Cynap Pure SDM IP address can be entered manually. On Windows systems, vSolution Cast can either be run temporarily by users, or permanently installed (copied). The application can also be used from a USB stick without needing administrator rights, however with the restriction that no sound is transmitted.

Switching Cynap Pure SDM to standby closes all connections.



Tel. +43-5523-52250 Fax +43-5523-52249 E-Mail: wolfvision@wolfvision.com

www.wolfvision.com

7. User interface

Cynap Pure SDM can be controlled using any current standard browser. The user interface has been developed using the latest web programming standards, and this means that there is no need for additional add-ons or plugins such the Java Platform, in order to have full control of Cynap Pure SDM. HTML5 technology only requires a browser that can handle JavaScript and WebSockets, and this has been state-of-the-art for the last few years. You can also adjust the settings using the remote control (optional). The remote control uses the 2.4 GHz band. The remote control has a built-in gyro sensor and can be used as a digital laser pointer.

Cynap Pure SDM can also be used in combination with room management systems. Communication is possible via the Wolfprot protocol. More information about this protocol can be found in the support section of our website www.wolfvision.com.

The vSolution App allows smartphones / tablets (iOS, Windows, Android) to control Cynap Pure SDM directly via WLAN. More information about the vSolution App can be found on in the support section of our website www.wolfvision.com.



A-6833 Klaus / AUSTRIA

Tel. +43-5523-52250 Fax +43-5523-52249 E-Mail: wolfvision@wolfvision.com

www.wolfvision.com

8. Hardware and OS

Cynap Pure SDM uses a Linux operating system. The distribution is a WolfVision specific variant, which in addition to the Linux kernel contains only the individual libraries and packages required for the functionality of Cynap Pure SDM. This operating system is efficient, secure and lean. The operating system is installed after the installation process, and every update is installed to a read-only partition that cannot be changed after the installation process. This feature and the strict separation of system and user data, such as pictures, videos etc. ensures a very high level of system security. The system structure is protected against any external access, and it does not require additional security programs (antivirus, firewall, etc.). The Cynap Pure SDM system includes all viewer and software packages, and no additional licenses are required.

The current hardware specifications, connectors, delivery, and technical specifications can be found on our website www.wolfvision.com.

9. Administration

Cynap Pure SDM can be managed using the vSolution Link Pro software. With vSolution Link Pro software, administration tasks, like firmware updates, can be performed for multiple Cynap systems simultaneously. With this tool, you can also determine the state of your Cynap system and sending a Wake-on-LAN (WoL) command. You can create, manage and distribute a settings profile to all Cynap systems using vSolution Link Pro software, and you can take backups.

More information about vSolution Link software can be found in the support section of our website www.wolfvision.com.



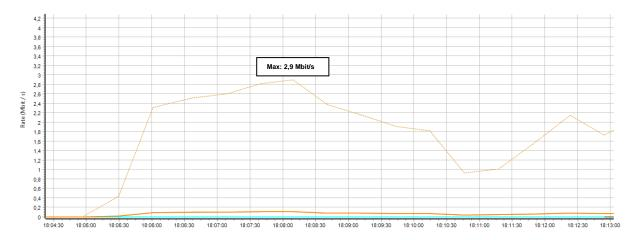
www.wolfvision.com

10. Bandwidth Measurement Data

This bandwidth measurement data has been taken using a notebook PC with a Windows operating system. The computer was connected to Cynap Pure SDM via WLAN, and was operating in network infrastructure mode.

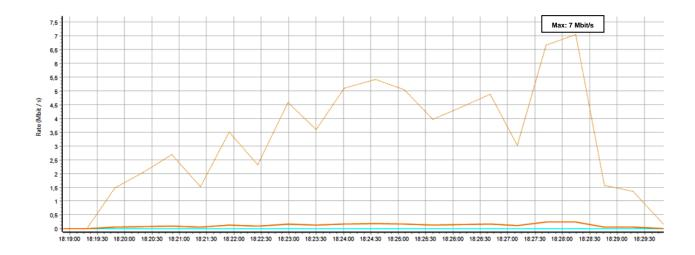
10.1. **PowerPoint Presentation**

Presentation with text and a few graphics are displayed from the notebook and are mirrored to Cynap Pure SDM using vSolution Cast Software to a single connected client. (Traffic Out)



10.2. Multimedia from Notebook to Cynap Pure SDM using vCast Software

1080p video (Big Buck Bunny) is displayed on the notebook and is mirrored using the vSolution Cast Software to a single connected client. (Traffic Out)





www.wolfvision.com

11. Client System Requirements

Requirement Airplay Mirroring OS X Mountain Lion v10.8 (Release 2012) or later:

Product	Version
iMac	Mid 2011 or later
Mac mini	Mid 2011 or later
MacBook Air	Mid 2011 or later
MacBook Pro	Early 2011 or later
Mac Pro	Late 2013 or later

Requirement Airplay Mirroring iOS 5.0 (Release 2011) or later:

Product	Version
iPhone	4 or later
iPad	2 or later
iPad	mini or later
iPod touch	5 th generation or later

Requirement Miracast:

Product	Version
Android	4.4.2 or later
Microsoft Windows	8.1, 10
	Hardware with Miracast support required
Windows Phone	8.1, 10
Blackberry	10.2.1 or later

Requirement Chromecast:

Product	Version
Android	4.0.3 or later
	(Chromecast required)
Microsoft Windows	7, 8.1, 10
	(Chromecast Browser Plugin required)



www.wolfvision.com

12. Index

Version	Date	Changes
1.0	03.08.2020	Created
1.1	30.11.2020	- Minor text edits- Addition Firewall rules (Miracast / MS-MICE Hardware cursor extension)