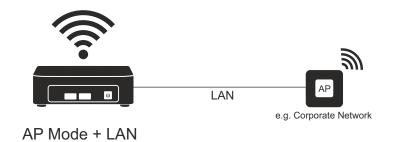






>> Mode: Access Point of Pure (Pro) is active + Cynap Pure (Pro) is connected with LAN to external AP









Chromecast





Cynap Pure (Pro) settings

Network

LAN: Connected

WLAN (WiFi): Access Point Mode

Mirror

MS-MICE enable: Off

Restrictions / Information

>> Mirroring via Miracast does not work if user device is connected to the SSID of Cynap Pure (Pro)





>> Mode: Access Point (AP) of Pure (Pro) is active



AP Mode











Cynap Pure (Pro) settings

Network

LAN: Not Connected WLAN (WiFi): Access Point Mode

Mirror

MS-MICE enable: Off

Restrictions / Information

>> Mirroring via Miracast does not work if Windows/Android user device is connected to the SSID of Cynap Pure (Pro)





>> Mode: Cynap Pure (Pro) is connected via WiFi to external AP ("Infrastructure Mode"), MS-MICE is active & Cynap Pure (Pro) is connected via LAN to external AP, MS-MICE is active



Infrastructure Mode & LAN MS-MICE active on WiFi & LAN













Miracast

Cynap Pure (Pro) settings

Network

LAN: Connected

WLAN (WiFi): Infrastructure Mode

Mirror

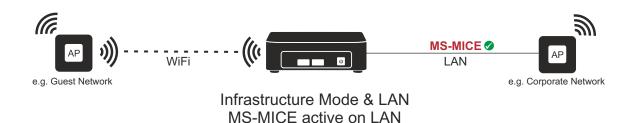
MS-MICE enable: On

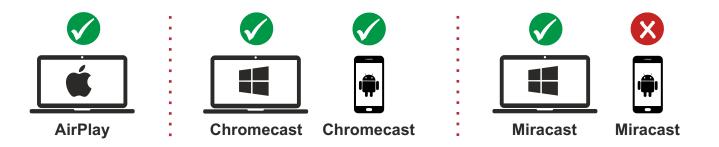
- >> Miracast mirroring does not work for Android and Windows 8.1 devices because MS-MICE is not supported
- >> Miracast mirroring works for Windows (Win10) devices which are connected to WiFi or LAN AP
- >> Windows devices (Win 7 or higher) can use WolfVision vSolution Cast app for mirroring as well





>> Mode: Cynap Pure (Pro) is connected via WiFi to external AP ("Infrastructure Mode"), MS-MICE is NOT active & Cynap Pure (Pro) is connected via LAN to external AP, MS-MICE is active





Cynap Pure (Pro) settings

Network

LAN: Connected

WLAN (WiFi): Infrastructure Mode

Mirror

MS-MICE enable: On

- >> Miracast mirroring does not work for Android and Windows 8.1 devices because MS-MICE is not supported
- >> Miracast mirroring works for Windows (Win10) devices which are connected to LAN AP
- >> Miracast mirroring does not work for Windows devices which are connected to WiFi AP
- >> Windows devices (Win 7 or higher) can use WolfVision vSolution Cast app for mirroring

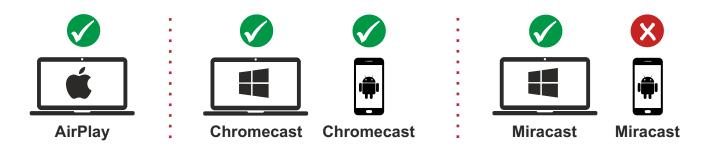




>> Mode: Cynap Pure (Pro) is connected via WiFi to external AP ("Infrastructure Mode"), MS-MICE is active & Cynap Pure (Pro) is connected via LAN to external AP, MS-MICE is NOT active



Infrastructure Mode & LAN MS-MICE active on WiFi



Cynap Pure (Pro) settings

Network

LAN: Connected

WLAN (WiFi): Infrastructure Mode

Mirror

MS-MICE enable: On

- >> Miracast mirroring does not work for Android and Windows 8.1 devices because MS-MICE is not supported
- >> Miracast mirroring works for Windows (Win10) devices which are connected to WiFi AP
- >> Miracast mirroring does not work for Windows devices which are connected to LAN AP
- >> Windows devices (Win 7 or higher) can use WolfVision vSolution Cast app for mirroring



>> Mode: Cynap Pure (Pro) is connected via WiFi to external AP ("Infrastructure Mode"), MS-MICE is active



Infrastructure Mode MS-MICE active on WiFi







Chromecast





Miracast

Cynap Pure (Pro) settings

Network

LAN: Not connected WLAN (WiFi): Infrastructure Mode

Mirror

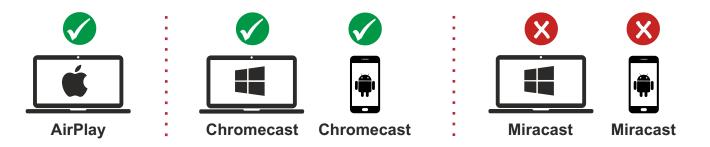
MS-MICE enable: On

- >> Miracast mirroring does not work for Android and Windows 8 devices
- >> Miracast mirroring works for Windows (Win10) devices which are connected to WiFi AP
- >> Windows devices (Win 7 or higher) can use WolfVision vSolution Cast app for mirroring as well



>> Mode: Cynap Pure (Pro) is connected via WiFi to external AP ("Infrastructure Mode"), & Cynap Pure (Pro) is connected via LAN to external AP





Cynap Pure (Pro) settings

Network

LAN: Connected

WLAN (WiFi): Infrastructure Mode

Mirror

MS-MICE enable: Off

- >> Miracast mirroring does not work
- >> Windows devices (Win 7 or higher) can use WolfVision vSolution Cast app for mirroring



>> Mode: Cynap Pure (Pro) is connected via WiFi to external AP ("Infrastructure Mode")



Infrastructure Mode





Chromecast



Chromecast





Miracast

Cynap Pure (Pro) settings

Network

LAN: Not connected WLAN (WiFi): Infrastructure Mode

Mirror

MS-MICE enable: Off

- >> Miracast Mirroring does not work
- >> Windows devices (Win 7 or higher) can use WolfVision vSolution Cast app for mirroring



MS-MICE Mirroring

General MS-MICE information:

- Windows 10 (v1703) or later is supported
- PIN protection is supported with Windows 10 (v1809) or later.

Cynap settings: Active MS-MICE:

If MS-MICE is enabled, the UDP port 5353 is using multicast DNS (mDNS) for a Miracast connection over an existing network.

mDNS is broadcast to the local subnet of each network interface the Cynap Pure is connected to.

If mDNS is blocked in the network, the Miracast connection fails. In this case a workaround is to create a DNS entry at the existing DNS server to the Cynap Pure hostname.

Cynap Pure sends a beacon via the integrated AP with information about which Miracast settings have been made.

Network requirements:

• UDP Port 5353: Multicast DNS (mDNS) – If mDNS is blocked: a workaround is to make a DNS entry at the existing DNS server

UDP Port 67, 68:
UDP Port 19000-19007, 19010-19017:
DHCP communication between device and receiver
RTP media traffic port for delivering audio and video

TCP Port 7236:
MS-MICE RTSP control port is used to establish and manage session.

• TCP Port 7250: MS-MICE control port on which Cynap family systems listen for Miracast packets

when Over Existing Network mode is enabled

• TCP Port 50000: Touchback

• UDP Port 19020-19027, 19030-19037: Latency of the mouse cursor is improved when using touchback